


Wing, cut fo Use black f

Derrier, or for the wh



Tux Patter http://ww mailto:joe

The whole Tux is vertically symetric. So here You learn how to make one half. The other half is just the mirror of this one here.

There are loads of tricks to sew this one properly the why some pictures are attached here.

To implement the eyes it would be best to use pair stiched patches and just attach them.

TODOS: Further development of the feet, they are in development status, they have to be improved

ern Version 0.5, 25. Oct. 2004 ww.free-penguin.org erg.feuerhake@free-penguin.org

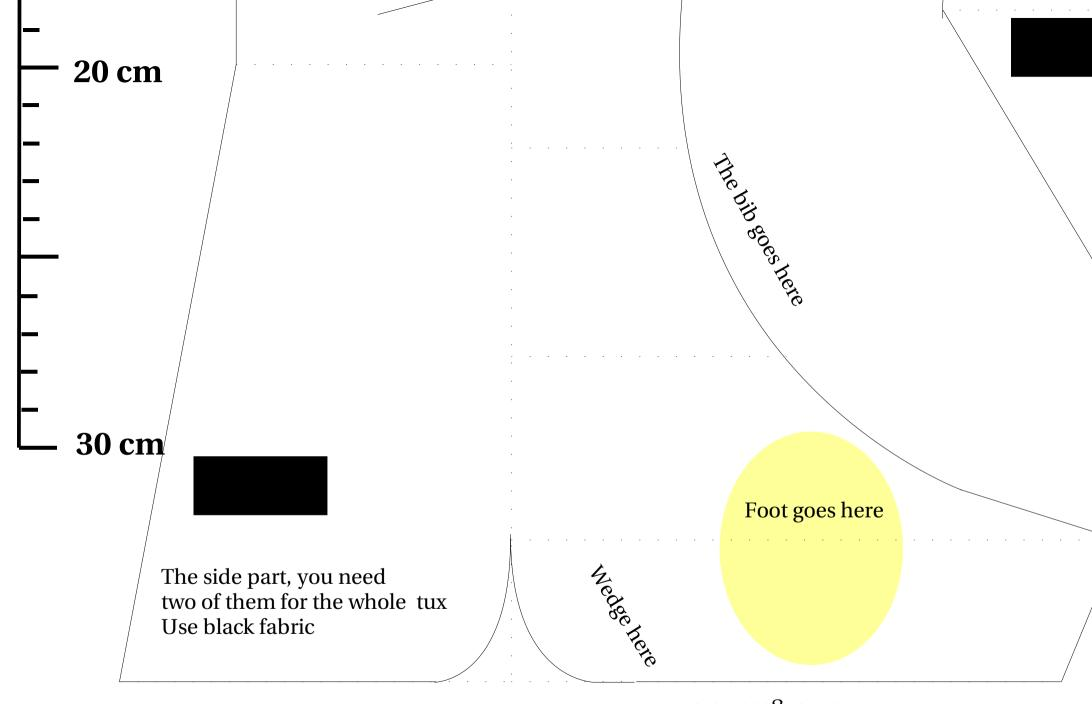
Changelog:

- enhancements in curveature of the head
- further enhancements of head and behinds
- put some cm- and inch-rulers to it, to give sewers an idea of the original size
- improved beak form
- color marks are put within the patches

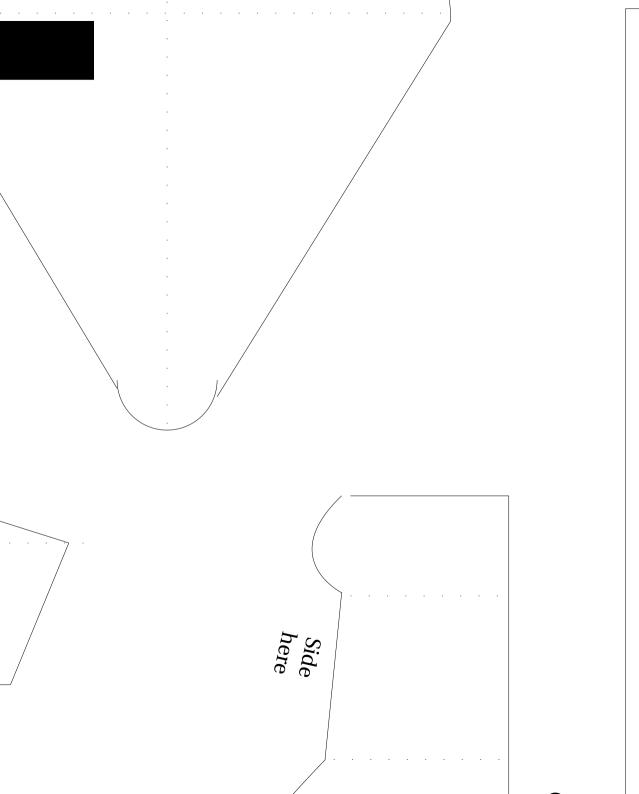
rly thats

e painted or

y are now ved



Derrier goes here





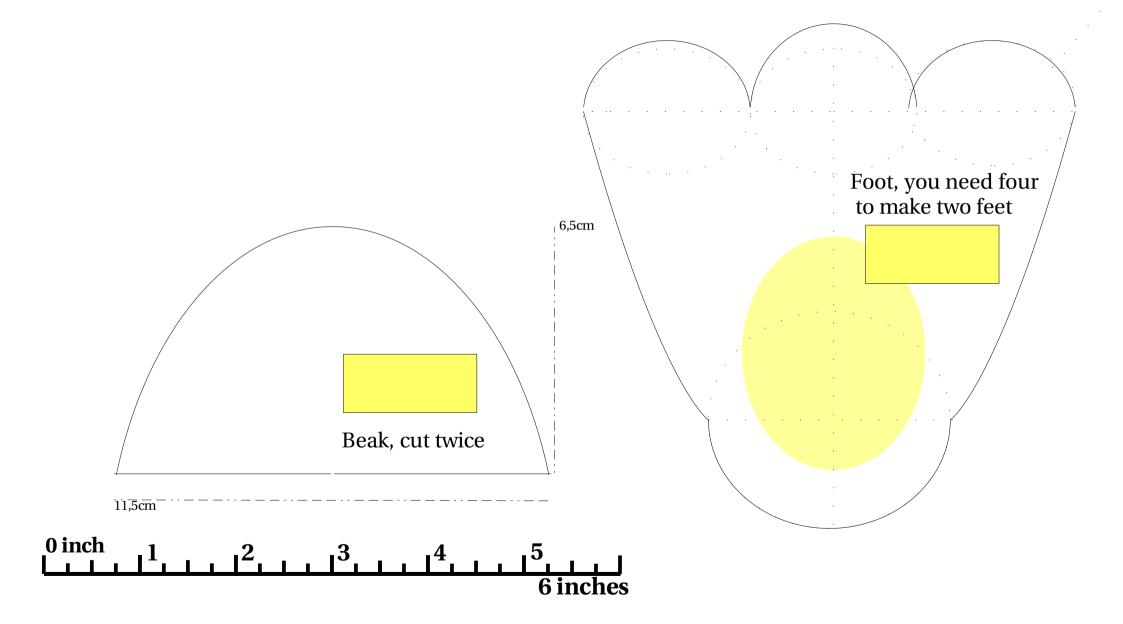












Other bib here

Bib, cut twice for the whole Tux. Use white fabric



License: This patterns







ns are released under GPL